The School District of Sarasota County, FL									
Governmental Balance Sheet	Account							Memorano	lum Only
August 31, 2015	Number	General	Debt Service	Capital Projects	Special Revenue	Food Service	Internal Service	2015-2016	2014-2015
ASSETS									
Cash and Investments	11XX	30,239,603.73	(6,940.42)	55,952,392.53	142,294.84	4,436,813.74	22,255,146.75	113,019,311.17	135,788,806.97
Cash with Fiscal Agent	1114		12,859,390.38	1,118,793.78				13,978,184.16	14,538,694.28
Accounts Receivable	1130	27,783.30					75,000.00	102,783.30	224,018.27
Due from Other Funds	1140	750,791.20	212,300.16	11,222,964.65	118,222.02	12,322.42	41,200.80	12,357,801.25	8,980,017.98
Due from Other Agencies	1220	115,995.14		26,999.50	2,539,923.89		36,557.22	2,719,475.75	2,563,548.09
Inventory	1150	665,241.60				285,958.21		951,199.81	1,174,270.16
Prepaid Items	1230	1,664,079.43					11,305.00	1,675,384.43	2,127,445.40
Total Assets		33,463,494.40	13,064,750.12	68,321,150.46	2,800,440.75	4,735,094.37	22,419,209.77	144,804,139.87	165,396,801.15
LIABILITIES AND FUND BALANCES									
LIABILITIES									
Accounts Payable	2120	3,939,499.15		2,262,735.31	370,161.25	282,301.06		6,854,696.77	6,275,450.84
Payroll Deductions and Withholdings	2170	539,370.41						539,370.41	673,693.93
Estimated Liability Self Insurance	2270						8,647,546.07	8,647,546.07	8,867,923.66
Compensated Absences	2330						15,621.64	15,621.64	10,223.48
Deposits Payable	2220	17,700.00						17,700.00	16,700.00
Due to Other Agencies	2230	1,291,612.06			25.21			1,291,637.27	1,384,355.28
Due to Other Funds	2160	10,172,995.98	629.75	460,251.01	1,700,993.90	22,899.73	30.88	12,357,801.25	8,980,017.98
Unearned Revenue	2410	0.00		26,999.50	663,925.26			690,924.76	996,437.07
Total Liabilities		15,961,177.60	629.75	2,749,985.82	2,735,105.62	305,200.79	8,663,198.59	30,415,298.17	27,204,802.24
FUND BALANCES									
Nonspendable		2,329,321.03				285,958.21		2,615,279.24	3,290,610.56
Restricted		1,384,125.00	13,064,120.37	58,763,877.93	65,335.13	4,143,935.37		77,421,393.80	96,717,358.03
Unassigned/Assigned		13,788,870.77		6,807,286.71			13,756,011.18	34,352,168.66	38,184,030.32
Total Fund Balances	2700	17,502,316.80	13,064,120.37	65,571,164.64	65,335.13	4,429,893.58	13,756,011.18	114,388,841.70	138,191,998.91
Total Liabilities and Fund Balances		33,463,494.40	13,064,750.12	68,321,150.46	2,800,440.75	4,735,094.37	22,419,209.77	144,804,139.87	165,396,801.15

	General Fund							
The School District of Sarasota County, FL								
Revenue & Expenditures - Budget And Actual	Account	Budgeted	Amounts	Actual	Percentage of	Prior YTD	Difference	%
August 31, 2015	Number	Original	Current	Amounts	Current Budget	Actual	Increase/(Decrease)	Increase/(Decrease)
REVENUES								
Federal Direct	3100	356,747.00	356,747.00	61,955.30	17.37%	65,961.26	(4,005.96)	-6.07%
Federal Through State	3200	2,083,865.00	2,083,865.00	85,909.29	4.12%	84,677.94	1,231.35	1.45%
State Sources	3300	84,912,719.00	84,912,719.00	13,737,716.44	16.18%	13,279,840.72	457,875.72	3.45%
Local Sources	3400	308,739,020.00	308,739,020.00	513,756.21	0.17%	584,958.41	(71,202.20)	-12.17%
Total Revenues		396,092,351.00	396,092,351.00	14,399,337.24	3.64%	14,015,438.33	383,898.91	2.74%
EXPENDITURES								
Current:								
Instruction	5000	274,904,168.00	274,904,168.00	23,171,809.33	8.43%	23,297,726.87	(125,917.54)	-0.54%
Pupil Personnel Services	6100	23,228,519.00	23,228,519.00	2,176,772.09	9.37%	2,135,692.86	41,079.23	1.92%
Instructional Media Services	6200	7,039,926.00	7,039,926.00	635,487.23	9.03%	549,473.42	86,013.81	15.65%
Instruction and Curriculum Development Services	6300	2,833,277.00	2,833,277.00	327,395.18	11.56%	328,755.51	(1,360.33)	-0.41%
Instructional Staff Training Services	6400	1,069,259.00	1,069,259.00	85,574.56	8.00%	107,012.29	(21,437.73)	-20.03%
Instruction Related Technolgy	6500	3,342,333.00	3,342,333.00	965,316.11	28.88%	544,269.68	421,046.43	77.36%
Board	7100	1,154,091.00	1,154,091.00	135,159.83	11.71%	97,315.78	37,844.05	38.89%
General Administration	7200	1,997,527.00	1,997,527.00	250,086.21	12.52%	347,467.86	(97,381.65)	-28.03%
School Administration	7300	18,653,152.00	18,653,152.00	2,626,061.51	14.08%	2,518,809.73	107,251.78	4.26%
Facilities Acquisition and Construction	7410	45,037.00	45,037.00	26,973.70	59.89%	12,298.00	14,675.70	119.33%
Fiscal Services	7500	2,080,690.00	2,080,690.00	336,201.04	16.16%	331,381.76	4,819.28	1.45%
Food Services	7600	47,588.00	47,588.00	7,166.54	15.06%	1,963.44	5,203.10	265.00%
Central Services	7700	6,121,486.00	6,121,486.00	917,727.30	14.99%	1,044,288.46	(126,561.16)	-12.12%
Pupil Transportation Services	7800	16,740,872.00	16,740,872.00	1,492,442.34	8.91%	1,565,182.29	(72,739.95)	-4.65%
Operation of Plant	7900	35,174,770.00	35,174,770.00	4,923,464.86	14.00%	5,163,182.58	(239,717.72)	-4.64%
Maintenance of Plant	8100	14,890,709.00	14,890,709.00	2,751,412.82	18.48%	2,971,367.72	(219,954.90)	-7.40%
Administrative Tech Services	8200	4,138,033.00	4,138,033.00	723,924.35	17.49%	665,497.69	58,426.66	8.78%
Community Services	9100	2,947,440.00	2,947,440.00	184,756.57	6.27%	261,789.17	(77,032.60)	-29.43%
Debt Service	9200							
Total Expenditures		416,408,877.00	416,408,877.00	41,737,731.57	10.02%	41,943,475.11	(205,743.54)	-0.49%
Excess (Deficiency) of Revenues Over (Under) Expenditures		(20,316,526.00)	(20,316,526.00)	(27,338,394.33)	134.56%	(27,928,036.78)	589,642.45	-2.11%
OTHER FINANCING SOURCES (USES)								
Other Financing Sources	3700							
Transfers In	3600	19,345,336.00	19,345,336.00	0.00	0.00%	346,031.00	(346,031.00)	
Transfers Out	9700	(577,910.00)	(577,910.00)	0.00	0.00%	0.00	0.00	
Total Other Financing Sources (Uses)		18,767,426.00	18,767,426.00	0.00	0.00%	346,031.00	(346,031.00)	
Net Change in Fund Balances		(1,549,100.00)	(1,549,100.00)	(27,338,394.33)		(27,582,005.78)	243,611.45	
Fund Balances, Prior Year	2800	44,840,713.00	44,840,713.00	44,840,711.13	100.00%	50,883,259.32	(6,042,548.19)	-11.88%
Adjustment to Fund Balances	2891	0.00	0.00					
Fund Balances, Current Year	2700	43,291,613.00	43,291,613.00	17,502,316.80	40.43%	23,301,253.54	(5,798,936.74)	-24.89%

		Debt Service						
The School District of Sarasota County, FL								
Revenue & Expenditures - Budget And Actual	Account	Budgeted	Amounts	Actual	Percentage of	Prior YTD	Difference	%
August 31, 2015	Number	Original	Current	Amounts	Current Budget	Actual	Increase/(Decrease)	Increase/(Decrease)
REVENUES								
Federal Direct	3100	1,934,427.00	1,934,427.00		0.00%	0.00	0.00	
Federal Through State	3200							
State Sources	3300	1,655,147.00	1,655,147.00	0.00	0.00%	0.00	0.00	
Local Sources	3400			(956,002.36)		0.00	(956,002.36)	
Total Revenues		3,589,574.00	3,589,574.00	(956,002.36)	-26.63%	0.00	(956,002.36)	
EXPENDITURES								
Current:								
Instruction	5000							
Pupil Personnel Services	6100							
Instructional Media Services	6200							
Instruction and Curriculum Development Services	6300							
Instructional Staff Training Services	6400							
Instruction Related Technolgy	6500							
Board	7100							
General Administration	7200							
School Administration	7300							
Facilities Acquisition and Construction	7410							
Fiscal Services	7500							
Food Services	7600							
Central Services	7700							
Pupil Transportation Services	7800							
Operation of Plant	7900							
Maintenance of Plant	8100							
Administrative Tech Services	8200							
Community Services	9100							
Debt Service	9200	27,473,760.00	27,473,760.00	1,433,761.11	5.22%	2,148,598.86	(714,837.75)	-33.27%
Total Expenditures		27,473,760.00	27,473,760.00	1,433,761.11	5.22%	2,148,598.86	(714,837.75)	-33.27%
Excess (Deficiency) of Revenues Over (Under) Expenditures	3	(23,884,186.00)	(23,884,186.00)	(2,389,763.47)	10.01%	(2,148,598.86)	(241,164.61)	11.22%
OTHER FINANCING SOURCES (USES)								
Transfers In	3600	26,009,081.00	26,009,081.00	1,433,761.11	5.51%	920,796.57	0.00	
Transfers Out	9700							
Total Other Financing Sources (Uses)		26,009,081.00	26,009,081.00	1,433,761.11	5.51%	920,796.57	0.00	
Net Change in Fund Balances		2,124,895.00	2,124,895.00	(956,002.36)	-44.99%	(1,227,802.29)	271,799.93	
Fund Balances, Prior Year	2800	14,020,123.00	14,020,123.00	14,020,122.73	100.00%	11,087,962.61	2,932,160.12	26.44%
Adjustment to Fund Balances	2891		0.00					
Fund Balances, Current Year	2700	16,145,018.00	16,145,018.00	13,064,120.37	80.92%	9,860,160.32	3,203,960.05	32.49%


		Capital Projects						
The School District of Sarasota County, FL								
Revenue & Expenditures - Budget And Actual	Account		l Amounts	Actual	Percentage of	Prior YTD	Difference	%
August 31, 2015	Number	Original	Current	Amounts	Current Budget	Actual	Increase/(Decrease)	Increase/(Decrease)
REVENUES								
Federal Direct	3100							
Federal Through State	3200							
State Sources	3300	5,424,785.00	5,424,785.00	0.00	0.00%	346,031.00	(346,031.00)	-100.00%
Local Sources	3400	90,734,019.00	90,734,019.00	2,842,061.98	3.13%	3,256,761.35	(414,699.37)	-12.73%
Total Revenues		96,158,804.00	96,158,804.00	2,842,061.98	2.96%	3,602,792.35	(760,730.37)	-21.12%
EXPENDITURES								
Current:								
Instruction	5000							
Pupil Personnel Services	6100							
Instructional Media Services	6200							
Instruction and Curriculum Development Services	6300							
Instructional Staff Training Services	6400							
Instruction Related Technology	6500							
Board	7100							
General Administration	7200							
School Administration	7300							
Facilities Acquisition and Construction	7410	112,872,764.00	112,872,764.00	7,776,877.99	6.89%	6,082,550.15	1,694,327.84	27.86%
Fiscal Services	7500							
Food Services	7600							
Central Services	7700							
Pupil Transportation Services	7800							
Operation of Plant	7900							
Maintenance of Plant	8100							
Administrative Tech Services	8200							
Community Services	9100							
Debt Service	9200							
Total Expenditures		104,988,415.00	104,988,415.00	7,776,877.99	7.41%	6,082,550.15	1,694,327.84	27.86%
Excess (Deficiency) of Revenues Over (Under) Expenditures	1	(8,829,611.00)	(8,829,611.00)	(4,934,816.01)	55.89%	(2,479,757.80)	(2,455,058.21)	99.00%
OTHER FINANCING SOURCES (USES)								
Proceeds from Capital Lease	3724	0.00	0.00	0.00		0.00	0.00	
Transfers In	3600							
Transfers Out	9700	(52,159,006.00)	(52,159,006.00)	(1,433,761.11)	2.75%	(1,266,827.57)	(166,933.54)	
Total Other Financing Sources (Uses)		(52,159,006.00)	(52,159,006.00)	(1,433,761.11)	2.75%	(1,266,827.57)	(166,933.54)	13.18%
Net Change in Fund Balances		(60,988,617.00)	(60,988,617.00)	(6,368,577.12)	10.44%	(3,746,585.37)	(2,621,991.75)	
Fund Balances, Prior Year	2800	71,939,742.00	71,939,742.00	71,939,741.76	100.00%	90,985,994.26	(19,046,252.50)	-20.93%
Adjustment to Fund Balances	2891		0.00		_			
Fund Balances, Current Year	2700	10,951,125.00	10,951,125.00	65,571,164.64	598.76%	87,239,408.89	(21,668,244.25)	-24.84%

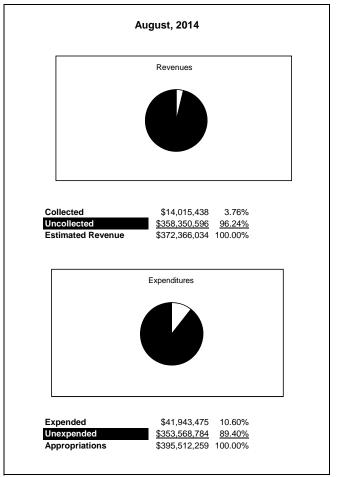
		Special Revenue						
The School District of Sarasota County, FL								
Revenue & Expenditures - Budget And Actual	Account	Budgeted	Amounts	Actual	Percentage of	Prior YTD	Difference	%
August 31, 2015	Number	Original	Current	Amounts	Current Budget	Actual	Increase/(Decrease)	Increase/(Decrease)
REVENUES								
Federal Direct	3100	1,244,694.00	1,244,694.00	119,332.92	9.59%	79,208.79	40,124.13	50.66%
Federal Through State	3200	23,136,334.00	23,136,334.00	1,816,646.44	7.85%	1,434,463.47	382,182.97	26.64%
State Sources	3300							
Local Sources	3400	2,963,576.00	2,963,576.00	1,495,125.31	50.45%	1,186,938.77	308,186.54	25.96%
Total Revenues		27,344,604.00	27,344,604.00	3,431,104.67	12.55%	2,700,611.03	730,493.64	27.05%
EXPENDITURES								
Current:								
Instruction	5000	17,056,883.00	17,056,883.00	2,206,626.17	12.94%	1,975,987.42	230,638.75	11.67%
Pupil Personnel Services	6100	3,390,876.00	3,390,876.00	269,759.66	7.96%	207,408.93	62,350.73	30.06%
Instructional Media Services	6200					0.00		
Instruction and Curriculum Development Services	6300	904,842.00	904,842.00	114,614.92	12.67%	49,493.03	65,121.89	131.58%
Instructional Staff Training Services	6400	3,572,529.00	3,572,529.00	224,866.10	6.29%	292,618.73	(67,752.63)	-23.15%
Instruction Related Technolgy	6500	393,151.00	393,151.00	393,150.82	100.00%	11,703.38	381,447.44	3259.29%
Board	7100	85,846.00	85,846.00	0.00	0.00%		0.00	
General Administration	7200	959,294.00	959,294.00	110,430.01	11.51%	38,483.43	71,946.58	186.95%
School Administration	7300	2,000.00	2,000.00	5,739.70	286.99%	1,075.84	4,663.86	433.51%
Facilities Acquisition and Construction	7410		_			0.00		
Fiscal Services	7500	31,152.00	31,152.00	5,198.56	16.69%	7,913.87	(2,715.31)	-34.31%
Food Services	7600							
Central Services	7700	41,531.00	41,531.00	18,290.95	44.04%	36,717.61	(18,426.66)	-50.18%
Pupil Transportation Services	7800	71,500.00	71,500.00	14,454.19	20.22%	0.00	14,454.19	
Operation of Plant	7900					0.00		
Maintenance of Plant	8100							
Administrative Tech Services	8200							
Community Services	9100	835,000.00	835,000.00	67,973.59	8.14%	79,208.79	(11,235.20)	-14.18%
Debt Service	9200							
Total Expenditures		27,344,604.00	27,344,604.00	3,431,104.67	12.55%	2,700,611.03	730,493.64	27.05%
Excess (Deficiency) of Revenues Over (Under) Expenditures		0.00	0.00	0.00		0.00	0.00	
OTHER FINANCING SOURCES (USES)								
Transfers In	3600							
Transfers Out	9700							
Total Other Financing Sources (Uses)		0.00	0.00	0.00		0.00	0.00	
Net Change in Fund Balances		0.00	0.00	0.00		0.00	0.00	
Fund Balances, Prior Year	2800	65,335.00	65,335.00	65,335.13		64,583.12	752.01	
Adjustment to Fund Balances	2891							
Fund Balances, Current Year	2700	65,335.00	65,335.00	65,335.13		64,583.12	752.01	

		Food Service								
The School District of Sarasota County, FL										
Revenue & Expenditures - Budget And Actual	Account	Budgeted	Amounts	Actual	Percentage of	Prior YTD	Difference	%		
August 31, 2015	Number	Original	Current	Amounts	Current Budget	Actual	Increase/(Decrease)	Increase/(Decrease)		
REVENUES										
Federal Direct	3100									
Federal Through State	3200	12,893,035.00	12,893,035.00	0.00	0.00%	0.00	0.00			
State Sources	3300	169,154.00	169,154.00	0.00	0.00%	0.00	0.00			
Local Sources	3400	5,018,100.00	5,018,100.00	529,526.68	10.55%	607,587.11	(78,060.43)	-12.85%		
Total Revenues		18,080,289.00	18,080,289.00	529,526.68	2.93%	607,587.11	(78,060.43)	-12.85%		
EXPENDITURES										
Current:										
Instruction	5000									
Pupil Personnel Services	6100									
Instructional Media Services	6200									
Instruction and Curriculum Development Services	6300									
Instructional Staff Training Services	6400									
Instruction Related Technolgy	6500									
Board	7100									
General Administration	7200									
School Administration	7300									
Facilities Acquisition and Construction	7410									
Fiscal Services	7500									
Food Services	7600	18,198,632.00	18,198,632.00	1,494,168.97	8.21%	1,471,737.27	22,431.70	1.52%		
Central Services	7700									
Pupil Transportation Services	7800									
Operation of Plant	7900									
Maintenance of Plant	8100									
Administrative Tech Services	8200									
Community Services	9100									
Debt Service	9200									
Total Expenditures		18,198,632.00	18,198,632.00	1,494,168.97	8.21%	1,471,737.27	22,431.70	1.52%		
Excess (Deficiency) of Revenues Over (Under) Expenditures	3	(118,343.00)	(118,343.00)	(964,642.29)	815.12%	(864,150.16)	(100,492.13)	11.63%		
OTHER FINANCING SOURCES (USES)										
Transfers In	3600									
Transfers Out	9700									
Total Other Financing Sources (Uses)		0.00	0.00	0.00		0.00	0.00			
Net Change in Fund Balances	1	(118,343.00)	(118,343.00)	(964,642.29)	815.12%	(864,150.16)	(100,492.13)	11.63%		
Fund Balances, Prior Year	2800	5,394,536.00	5,394,536.00	5,394,535.87	100.00%	5,130,964.70	263,571.17	5.14%		
Adjustment to Fund Balances	2891									
Fund Balances, Current Year	2700	5,276,193.00	5,276,193.00	4,429,893.58	83.96%	4,266,814.54	163,079.04	3.82%		

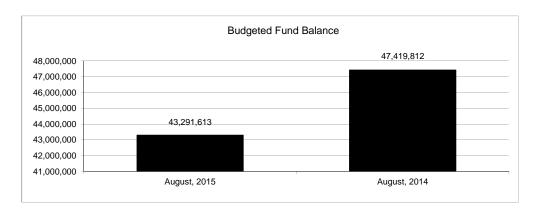
		Internal Service Fund						
The School District of Sarasota County, FL								
Revenue & Expenditures - Budget And Actual	Account	Budgeted	Amounts	Actual	Percentage of	Prior YTD	Difference	%
August 31, 2015	Number	Original	Current	Amounts	Current Budget	Actual	Increase/(Decrease)	Increase/(Decrease)
REVENUES								
Federal Direct	3100							
Federal Through State	3200							
State Sources	3300							
Local Sources	3400	28,436,116.00	28,436,116.00	355,013.35	1.25%	651,240.00	(296,226.65)	-45.49%
Total Revenues		28,436,116.00	28,436,116.00	355,013.35	1.25%	651,240.00	(296,226.65)	-45.49%
EXPENDITURES								
Current:								
Instruction	5000							
Pupil Personnel Services	6100							
Instructional Media Services	6200							
Instruction and Curriculum Development Services	6300							
Instructional Staff Training Services	6400							
Instruction Related Technolgy	6500							
Board	7100							
General Administration	7200							
School Administration	7300							
Facilities Acquisition and Construction	7410							
Fiscal Services	7500							
Food Services	7600							
Central Services	7700	30,483,098.00	30,483,098.00	992,287.42	3.26%	806,061.32	186,226.10	23.10%
Pupil Transportation Services	7800							
Operation of Plant	7900							
Maintenance of Plant	8100							
Administrative Tech Services	8200							
Community Services	9100							
Debt Service	9200							
Total Expenditures		30,483,098.00	30,483,098.00	992,287.42	3.26%	806,061.32	186,226.10	23.10%
Excess (Deficiency) of Revenues Over (Under) Expenditures		(2,046,982.00)	(2,046,982.00)	(637,274.07)	31.13%	(154,821.32)	(482,452.75)	311.62%
OTHER FINANCING SOURCES (USES)								
Transfers In	3600	7,382,499.00	7,382,499.00	0.00	0.00%	0.00	0.00	
Transfers Out	9700							
Total Other Financing Sources (Uses)		7,382,499.00	7,382,499.00	0.00	0.00%	0.00	0.00	
Change in Net Position		5,335,517.00	5,335,517.00	(637,274.07)	-11.94%	(154,821.32)	(482,452.75)	311.62%
Net Position, Prior Year	2800	14,393,288.00	14,393,288.00	14,393,285.25	100.00%	13,614,599.82	778,685.43	5.72%
Adjustment to Net Position	2891							
Net Position, Current Year	2700	19,728,805.00	19,728,805.00	13,756,011.18	69.73%	13,459,778.50	296,232.68	2.20%

General Fund

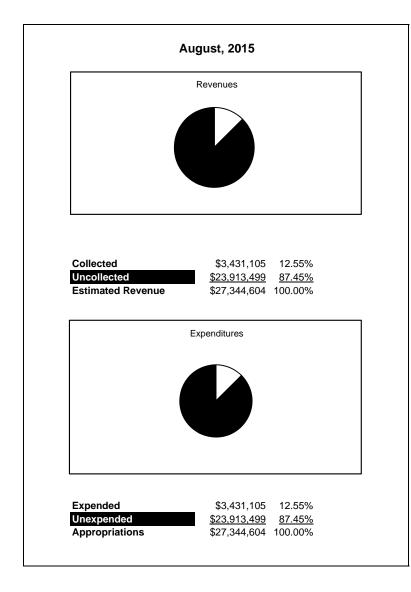


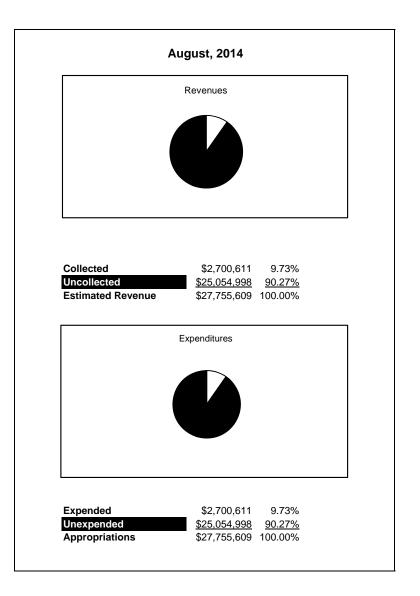


General Fund

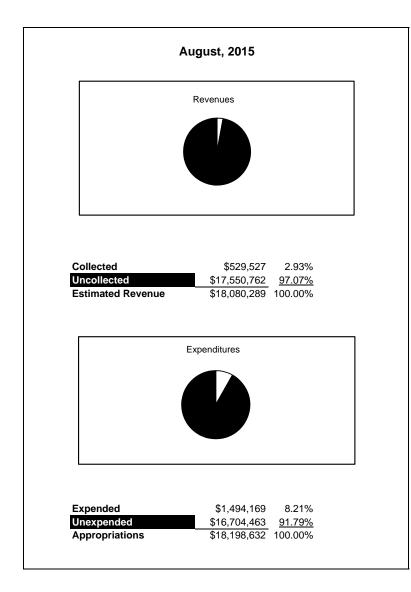


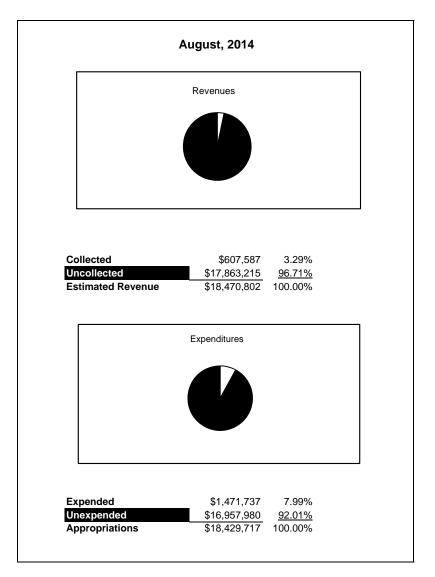
Special Revenue Fund



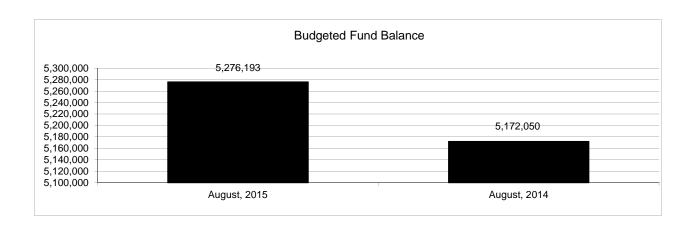


Food Service Fund

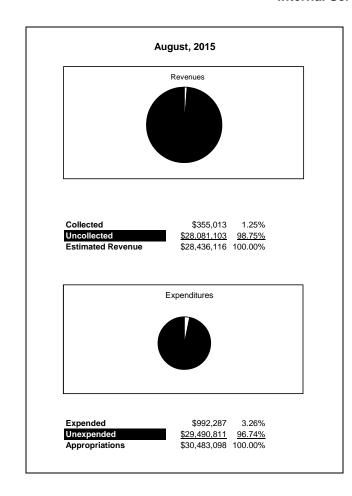


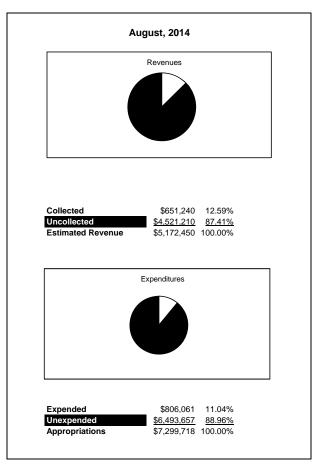


Food Service Fund



Internal Service Fund





Internal Service Fund

